



# **FS-ONE High Performance Intumescent Firestop Sealant**

## **Product description**

 Intumescent (expands when exposed to fire) firestop sealant that helps protect combustible and non-combustible penetrations for up to 4 hours fire rating

# **Areas of application**

- Steel, copper and EMT pipes
- Insulated steel and copper pipes
- Cable bundles
- Closed or vented plastic pipes
- **HVAC** penetrations

## For use with

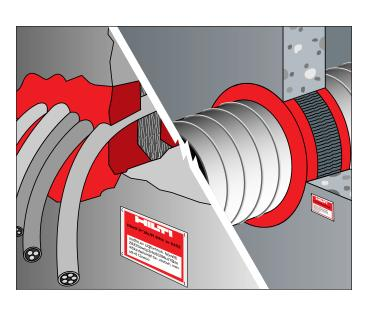
- Concrete, masonry, drywall and wood floor assemblies
- Wall and floor assemblies rated up to 4 hours

## **Examples**

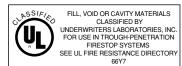
- Sealing around plastic pipe penetrations in fire rated construction
- Sealing around combustible and non-combustible penetrations in fire rated construction

# System advantage/Customer benefits

- Protects most typical firestop penetration applications
- Easy to work with and fast cleanup
- Can be repenetrated when laying new cables
- Can be painted



# **Internationally tested and approved**





# **FS-ONE Intumescent Firestop Sealant**

Ordering Description	Color	Package contents	Volume	Item No.
FS-ONE, tube	red	10.1 oz. (300 ml)	18 in³	00259579
FS-ONE, foil	red	(Qty 20) 20.2 oz. (600 ml)	36 in <sup>3</sup>	00311387
FS-ONE, pail	red	5 Gallons (19 liter)	1155 in³	00259578
, -		( , ,		

CB 200 PI-300/310 ml Dispenser	00055205
600 ml Foil Dispenser	00024669



Approx. 1.5 g/cm3

Approx. 20-30 min

Approx. 14-21 days

Approx 250°F (121°C)

Up to 3-5 times original volume

-40°F (-40°C) to 212°F (100°C)

35°F (2°C) to 100°F (38°C)

Smoke Development: 5

Approx. 35

Approx. 5%

Flame Spread: 0

Report No. 5071

Listing No. 1200:108 MEA 326-96-M Vol. II

Water-based intumescent acrylic dispersion



# **FS-ONE High Performance Intumescent Firestop Sealant**

## **Product description**

Intumescent (expands when exposed to fire) firestop sealant that helps protect combustible and non-combustible penetrations for up to 4 hours fire rating

### **Product features**

- Smoke, gas and water resistant
- Contains no halogen, solvents or asbestos
- High fire rating properties
- Water based, easy to clean

## **Tested in accordance with**

- UL 1479
- ASTM E 814
- ASTM E 84

## **Installation instructions for FS-ONE**

#### **Cable installation**



1. Clean opening



Pack mineral wool.



3. Apply FS-ONE.



4. Smooth FS-ONE.



**Technical Data** 

Chemical basis:

Working time:

Shore A Hardness:

Movement capability:

Intumescent Activation:

Application temperature:

(ASTM E 84-96)

**ASTM E 90-97** 

**Approvals** 

City of New York

Expansion rate (unrestricted):

Temperature resistance (cured):

Surface burning characteristics:

ICBO Evaluation Service, Inc.

California State Fire Marshal

Sound transmission classification: 50

Curing time:

Density:

Color:

**FS-ONE** Intumescent Firestop

(at 73°F (23°C) and 50% relative humidity)

5. Leave completed seal undisturbed for 48 hours.



6 Fasten identification plate (if required).

#### Pipe installation



1. Clean opening



(If required)



3. Apply FS-ONE.



4. Smooth FS-ONE.



5. Leave completed seal undisturbed for 48 hours.



6. Fasten identification plate (if required).

#### Openina

1. Clean the opening. Surfaces to which FS-ONE will be applied should be cleaned of loose debris, dirt, oil, moisture, frost and wax. Structures supporting penetrating items must be installed in compliance with local building and electrical standards.

#### Application of firestop sealant

- 2. Install the prescribed backfilling material type and depth to obtain the desired rating (if required). Leave sufficient depth for applying FS-ONE.
- Application of firestop sealant: Apply FS-ONE to the required depth in order to obtain the desired fire rating. Make sure FS-ONE contacts all surfaces to provide maximum adhesion. For application of FS-ONE use a standard caulking gun, foil pack gun, bulk loader and bulk gun. With FS-ONE buckets, Graco type sealant pumps may be used. (Contact pump manufacturer for proper selection).
- 4. Smoothing of firestop sealant: To complete the seal, tool immediately to give a smooth appearance. Excess sealant, prior to curing, can be cleaned away from adjacent surfaces and tools with water.
- Leave completed seal undisturbed for 48 hours.
- For maintenance reasons, a penetration seal could be permanently marked with an identification plate. In such a case, mark the identification plate and fasten it in a visible position next to the seal.

#### Notice about approvals

Check that the penetration has been sealed according to the specified drawing in the UL Fire Resistance Directory or Hilti Firestop Manual. For further advice, please contact Hilti customer service. Refer to Hilti product literature and UL fire resistance directory for specific application details.

#### Not for use...

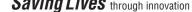
- High movement expansion joints
- Underwater
- On materials where oil, plasticizers or solvents may bleed i.e. impregnated wood, oil based seals, green or partially vulcanized rubber
- In any penetration other than those specifically described in this manual or the test reports

#### Safety precautions

- Before handling, read the product and Material Safety Data Sheet for detailed use and health information
- Keep out of reach of children
- Wear suitable gloves and eye protection

#### Storage

- Store only in the original packaging in a location protected from moisture at temperatures between 40°F (5°C) and 86°F (30°C)
- Observe expiration date on the packaging







259

HILTI, INC.: P.O. Box 21148, Tulsa, OK 74121; Ph: 1 800 879 6000; Emergency No.: 1 800 879 4444

PRODUCT NAME: **FS-ONE High Performance Intumescent Firestop Sealant** 

> Revision No.: 008 One-part acrylic-based sealant Date: 05/19/99

Page: 1 of 2

MSDS No.:

INGREDIENTS AND EXPOSURE LIMITS

Ingredients:	CAS Number:	PEL:	TLV:	TEL:
Calcium carbonate	01317-65-3	5 mg/m³ (T)	10 mg/m³ (T)	NE
Ammonium polyphosphate	68333-79-9	NE	NE	NE
Boron trioxide	01303-86-2	15 mg/m³ (R)	10 mg/m³	NE
Alkylphenolethersulfate, sodium salt	69011-84-3	NE	NE	NE
Talc	14807-96-6	20 mppcf	2 mg/m³	NE
Zinc oxide	01314-13-2	5 mg/m³ (T)	10 mg/m <sup>3</sup>	NE
Expandable graphite	12777-87-6	5 mg/m³ (T)	2 mg/m³ (T)	NE
Ethylene glycol	00107-21-1	NE	C:100 mg/m <sup>3</sup> (A)	NE
Polybutene	09003-29-6	NE	NE	NE
Iron oxide	01309-37-1	10 mg/m <sup>3</sup>	5 mg/m³	NE
Glass filament	65997-17-3	NE	5 mg/m³ (T)	NE
Silicon dioxide	14808-60-7	0.05 mg/m³ (T)	0.1 mg/m³ (T)	NE

Abbreviations: PEL = OSHA Permissible Exposure Limit. TLV = ACGIH Threshold Limit Value. C = Ceiling. STEL = Short Term Exposure Limit. NE = None Established. NA = Not Applicable. (T) indicates "as total dust". (R) indicates "as respirable fraction". (A) indicates "as an aerosol". mppcf = million particles per cubic foot.

#### PHYSICAL DATA

**DESCRIPTION:** 

Odor: Odorless. Appearance: Red paste.

Vapor Density: (air = 1) Not determined. Vapor Pressure: 23mbar @ 20C / 68F

**Boiling Point:** Not applicable. **VOC Content:** None. **Evaporation Rate:** Not applicable. Solubility in Water: Soluble.

Notdetermined. Specific Gravity: :Ha

#### FIRE AND EXPLOSION HAZARD DATA

Flash Point: Non-flammable. Flammable Limits: Not applicable.

Extinguishing Media: Not applicable. Use extinguishing media as appropriate for surrounding fire.

Special Fire Fighting Procedures: None known. Use a self-contained breathing apparatus when fighting

fires involving chemicals.

Unusual Fire and Explosion Hazards: None known. Thermal decomposition products can be formed.

#### REACTIVITY DATA

Stability: Stable. Hazardous Polymerization:

Will not occur.

Incompatibility: Strong acids, peroxides, and oxidizing agents. **Decomposition Products:** Thermal decomposition can yield CO and CO2.

Conditions to Avoid: None known.

#### **HEALTH HAZARD DATA**

Known Hazards: None known.

Carcinogenicity: IARC classifies crystalline silica (quartz sand) as Gp I based upon evidence

among workers in industries where there has been long-term and chronic exposure (via inhalation) to silica dust; e.g. mining, quarry, stone crushing, refractory brick and pottery workers. This product does not pose a dust hazard; therefore, this classification is not relevant. Based upon the nature and intended use of this product, it does not pose an increased cancer

risk to workers.







Signs and Symptoms of Exposure: Possibly irritating upon contact with the eyes or upon repeated contact

with the skin.

Routes of Exposure: Dermal.

Medical Conditions Aggravated

by Exposure: Eye and skin conditions.

### **EMERGENCY AND FIRST AID PROCEDURES**

Eyes: Immediately flush with plenty of water. Call a physician if symptoms occur.

Skin: Immediately wipe off material and wash with soap and water. Material can adhere to the skin.

If material has adhered to the skin, use an abrasive containing hand cleaner. If material does not

come off, buff with a pumice stone.

Move victim to fresh air if discomfort develops. Call a physician if symptoms persist. Inhalation:

Seek medical attention. Do not induce vomiting unless directed by a physician. Never give anything Ingestion:

by mouth to an unconscious person.

Other: Referral to a physician is recommended if there is any question about the seriousness of the

injury/exposure.

#### **CONTROL MEASURES AND PERSONAL PROTECTIVE EQUIPMENT**

Ventilation: General (natural or mechanically induced fresh air movements).

Eye Protection: Not required, however, safety glasses should be worn in most industrial settings.

Skin Protection: Avoid skin contact. Cloth gloves are suitable for hand protection.

Respiratory Protection: None normally required. Where ventilation is inadequate to control vapors, use a NIOSH-approved

respirator with organic vapor cartridges. Never enter a confined space without an appropriate

air-supplied respirator.

#### PRECAUTIONS FOR SAFE HANDLING AND USE

Handling and Storing

Precautions: Store in a cool, dry area preferably between 50° and 100° F. Keep from freezing.

> Do not store in direct sunlight. Avoid contact with the eyes or skin. Practice good hygiene; i.e. always wash thoroughly after handling and before eating or smoking. For industrial use only. Keep out of reach of children. Follow label/use instructions.

Spill Procedures: Immediately wipe away spilled material before it hardens. Place in a container for

proper disposal in accordance with all applicable local, state, or federal requirements.

#### REGULATORY INFORMATION

Hazard Communication: This MSDS has been prepared in accordance with the federal OSHA Hazard Communication

Standard 29 CFR 1910.1200.

HMIS Codes: Health 1, Flammability 0, Reactivity 0, PPE B

DOT Shipping Name: Not regulated.

TSCA Inventory Status: Chemical components listed on TSCA inventory.

SARA Title III,

This product contains 1-5% ethylene glycol (CAS 107-21-1) and 1-5% zinc oxide (re: zinc Section 313:

compounds) which are subject to reporting under Section 313 of SARA Title III (40 CFR Part 372).

Not regulated by EPA as a hazardous waste. EPA Waste Code(s):

Waste Disposal

Methods: Consult with regulatory agencies or your corporate personnel for disposal methods that

comply with local, state, and federal safety, health and environmental regulations.

**CONTACTS** 

Customer Service: 1 800 879 8000 Technical Service: 1 800 879 8000 Emergency: 1 800 879 4444

1 800 879 6000 Steve Gerrard (x6309) Jerry Metcalf (x6704) Health / Safety:

The information and recommendations contained herein are based upon data believed to be correct; however, no guarantee or warranty of any kind expressed or implied is made with respect to the information provided.







Northbrook, Illinois • (708) 272-8800 Melville, New York • (516) 271-6200 Santa Clara, California • (408) 985-2400 Research Triangle Park. North Carolina • (919) 549-1400

# ERTIFICATE OF COMPLIANCE

**CERTIFICATE NUMBER:** 

211097 - R13240A

**ISSUE DATE:** 

October 21, 1997

Issued to:

Hilti Construction Chemicals Inc. 5400 S. 122nd East Avenue Tulsa, OK 74146 USA

Report Reference:

R13240, February 14, 1997

This is to Certify that

representative samples of:

indicated on this Certificate.

Fill, Void or Cavity Materials, one part Sealant designated as FS One (also identified as CP 612)

Have been investigated by Underwriters Laboratories Inc. in accordance with the Standard(s)

Standard(s) for Safety:

UL 1479, Fire Tests of Through-Penetration Firestops;

Tests for Fire Resistance of Building Joint Systems. UL 2079,

Additional Information:

This material is a one part intumescent firestop sealant for use in through-penetration firestop systems. These sealants are Classified as "Fill, Void or Cavity Materials" for use in various Through-Penetration Firestop Systems as specified in Volume 2 of UL's Fire Resistance Directory.

Only those products bearing the UL Classification Marking should be considered as being covered by UL's Classification and Follow-Up Service.

The UL Classification Marking includes: the name "Underwriters Laboratories Inc."; the word "Classified"; a control number (may be alphanumeric) assigned by UL; a statement to indicate the extent of UL's evaluation of the product; and, the product category name (product identity) as indicated in the appropriate UL Directory.

LOOK FOR THE UL CLASSIFICATION MARKING ON THE PRODUC

Review Engineer:

Underwriters Laboratories Inc.

Nikola Momcilovic

Underwriters Laboratories Inc.

M. Ramirez

2000-44C (6/92)